

Distributed by:

Ingersoll Rand Industrial Technologies provides products, services, and solutions that enhance our customers' energy efficiency, productivity, and operations. Our diverse and innovative products range from complete compressed air systems, tools and pumps to material and fluid handling systems and environmentally friendly microturbines. We also enhance productivity through solutions created by Club Car®, the global leader in golf and utility vehicles for businesses and individuals.

air starters. in gersoll rand. com

© 2007 Ingersoll-Rand Company IRPS-0807-041







## It all starts with Ingersoll Rand



It's a tough world out there, especially in your line of work. Between competitive market demands, bottom line concerns, and often brutal working conditions, you deal with your share of hassles. Getting — and keeping — your equipment up and running shouldn't be one of them. With an Ingersoll Rand ST1000 Series air starter, it won't be.

Ingersoll Rand has long been delivering ruggedly reliable air starters for use in the world's most demanding industries and environments. ST1000 Series air starters are our newest, most efficient starters yet — the product of more than a half-century of engineering expertise and innovation. These ultra-efficient and durable air starters deliver the power, versatility, and reliability you demand for your operation.



### **Power and efficiency**

ST1000 Series starters consume up to 25 percent less air and gas than other models, which means you benefit from reduced operating costs and lower emissions. They provide best-in-class performance, with up to 8 percent more horsepower than competitive models and up to 18 percent more torque.

#### **Durability**

Ingersoll Rand ST1000 Series starters are ideal for harsh environments and difficult starting. Our engineers put the ST1000 Series through rigorous field and lab testing in order to ensure the starters would continue to perform without fail in any condition. A byproduct of this testing is our unique rotor design that won't clog up with particles or debris, and an integral slip clutch that eliminates shock-loading and provides better long-term protection. We use a proprietary wear-resistant coating to deliver outstanding resistance to environmental contaminations.

#### Versatility

ST1000 Series starters are available in a variety of models, with numerous inlet, exhaust, and drive housing options. With fewer parts and a convenient modular design, these starters are easier, faster, and more cost-effective to install and service.









# **Engineered for superior starting performance**

Ingersoll Rand ST1000 Series air starters are built to withstand the toughest environmental and working conditions — combining robust features and flexibility to deliver reliable, heavy-duty starting in a wide range of industrial, oil and gas, marine, power generation, rail, and mining applications.

Integral slip clutch design eliminates -Forged rotating ring gear -**Proprietary wear-resistant** Inertia and pre-engaged front ends deliver timeneed for soft-start valve or other maximizes life of planetary coating ensures best gearing during long resistance to contaminated proven durability. controls, reducing shock-loading and ensuring better protection for the unit. crank cycles. environments. Aerodynamic speed-**Elbow or straight exhaust limited design** provides **configurations** available fail-safe reliability. for greater versatility.

Patent-pending slip-fit, modular motor design makes servicing simple and convenient.



rotor design enables reliable operation in harsh, contaminated environments by providing an open flow path for particles.



Inlet and outlet positions

identical to those on ST900 and ST700 Series starters for easy swap-out. Left- and right-hand rotation options make these starters even more versatile.

**4 inlet, 4 exhaust, and 16 drive housing orientations**are flexible for any application.

Ceramic hybrid bearings

are grease-sealed for life, resulting in lower friction at all speeds and cooler running over the long term.

Patent-pending, fully supported high-speed rotor extends bearing life by minimizing deflection and ensuring concentric running; a better alternative to cantilever designs.





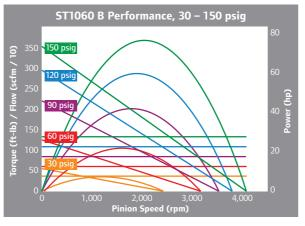
## No hassles, just starts

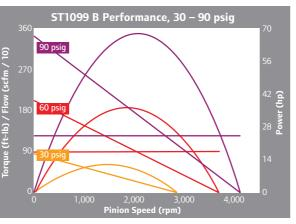
Ingersoll Rand ST1000 Series starters deliver the reliability and performance capabilities you need and can depend upon.

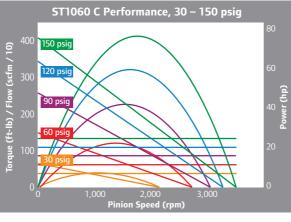
Engine Displacement Range	
Diesel Engines – CID (L)	1,000 - 20,000 (16 - 320)
Carburated Engines – CID (L)	2,000 - 40,000 (32 - 660)
Weight	
With Elbow – lb (kg)	76 (34.5)
Without Elbow – lb (kg)	69 (31.3)
D-ratio – lb (kg)	102 (46.3)

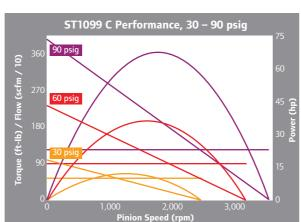
Pressure psi (bar)	Breakaway Torque ft-lb (Nm)	Speed @ Max HP rpm	Max Power hp (kW)	Flow @ Max hp scfm (L/s)
ST1060 B Ratio				
30 (2)	53 (71)	1,175	7 (5)	370 (175)
60 (4)	115 (156)	1,550	20 (15)	590 (278)
90 (6)	220 (298)	1,780	39 (29)	820 (387)
120 (8)	295 (400)	1,900	53 (39)	1,050 (496)
150 (10)	353 (478)	2,050	70 (52)	1,290 (609)
ST1099 B Ratio				
30 (2)	82 (111)	1,425	13 (10)	540 (255)
60 (4)	200 (271)	1,850	36 (27)	890 (420)
90 (6)	347 (470)	2,060	68 (51)	1,240 (585)
ST1060 C Ratio				
30 (2)	62 (84)	1,025	7 (5)	370 (175)
60 (4)	143 (194)	1,350	20 (15)	590 (278)
90 (6)	256 (347)	1,515	39 (29)	820 (387)
120 (8)	342 (463)	1,675	53 (39)	1,050 (496)
150 (10)	409 (554)	1,780	70 (52)	1,290 (609)
ST1099 C Ratio				
30 (2)	98 (133)	1,225	13 (10)	540 (255)
60 (4)	234 (317)	1,580	36 (27)	890 (420)
90 (6)	400 (542)	1,770	68 (51)	1,240 (585)
ST1060 D Ratio				
30 (2)	85 (115)	765	7 (5)	370 (175)
60 (4)	195 (264)	985	20 (15)	590 (278)
90 (6)	326 (442)	1,125	39 (29)	820 (387)
120 (8)	462 (626)	1,205	53 (39)	1,050 (496)
150 (10)	557 (755)	1,650	70 (52)	1,290 (609)
ST1099 D Ratio				
30 (2)	132 (179)	900	13 (10)	540 (255)
60 (4)	318 (431)	1,170	36 (27)	890 (420)
90 (6)	540 (732)	1,300	68 (51)	1,240 (585)



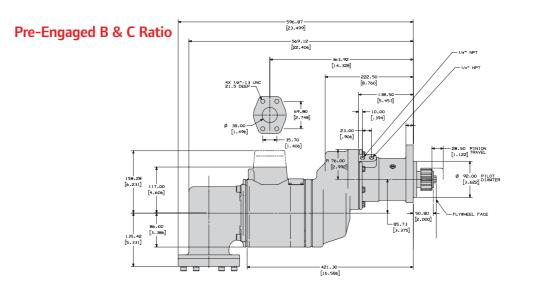


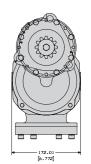




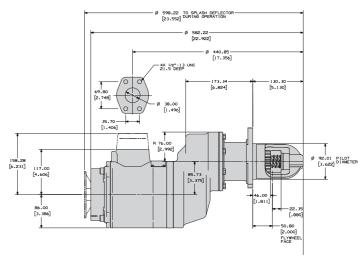


## **ST1000** Dimensions

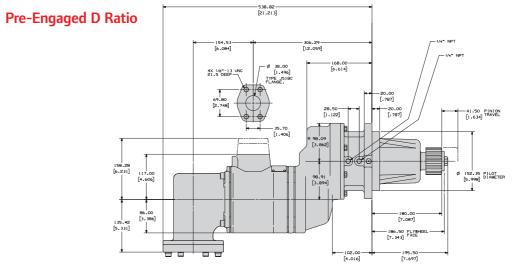


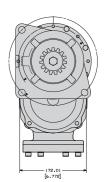


Inertia B Ratio







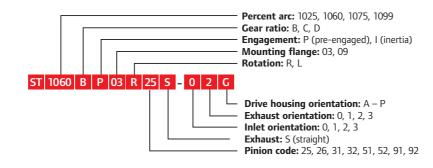


Note: Illustrations not to scale. Dimensions in mm (in). Elbow exhaust shown for pre-engaged models, but straight exhaust is also available. Elbow exhaust configuration is also available for the inertia starter shown above.





## A model for virtually any application

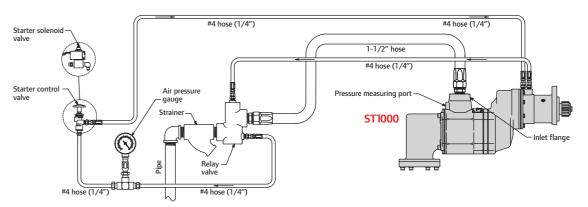


Model	Base Model	% Arc	Gear Ratio	Engagement	Mounting Flange	Rotation	Pinion	Exhaust	Inlet Orientation	Exhaust Orientation	Drive Housing Orientation
ST1060BI03L32-02G	ST1060	60%	В	Inertia	03	Left	32	Elbow	0	2	G
ST1060BI03L32S-2G	ST1060	60%	В	Inertia	03	Left	32	Straight	2	Straight	G
ST1060BI03R31-02G	ST1060	60%	В	Inertia	03	Right	31	Elbow	0	2	G
ST1060BI03R31S-2G	ST1060	60%	В	Inertia	03	Right	31	Straight	2	Straight	G
ST1060BP03L32-02G	ST1060	60%	В	Pre-Engaged	03	Left	32	Elbow	0	2	G
ST1060BP03L32S-2G	ST1060	60%	В	Pre-Engaged	03	Left	32	Straight	2	Straight	G
ST1060BP03L92-02G	ST1060	60%	В	Pre-Engaged	03	Left	92	Elbow	0	2	G
ST1060BP03R25-02G	ST1060	60%	В	Pre-Engaged	03	Right	25	Elbow	0	2	G
ST1060BP03R25S-0G	ST1060	60%	В	Pre-Engaged	03	Right	25	Straight	0	Straight	G
ST1060BP03R25S-20	ST1060	60%	В	Pre-Engaged	03	Right	25	Straight	2	Straight	0
ST1060BP03R31-02G	ST1060	60%	В	Pre-Engaged	03	Right	31	Elbow	0	2	G
ST1060BP03R31-P0S	ST1060	60%	В	Pre-Engaged	03	Right	31	Elbow		orientation upo	
ST1060BP03R31S-2G	ST1060	60%	В	Pre-Engaged	03	Right	31	Straight	2	Straight	G
ST1060CP03L26-02G	ST1060	60%	С	Pre-Engaged	03	Left	26	Elbow	0	2	G
ST1060CP03L26S-2G	ST1060	60%	С	Pre-Engaged	03	Left	26	Straight	2	Straight	G
ST1060CP03L26S-3A	ST1060	60%	С	Pre-Engaged	03	Left	26	Straight	3	Straight	A
ST1060CP03L52S-2G	ST1060	60%	С	Pre-Engaged	03	Left	52	Straight	2	Straight	G
ST1060CP03R25-02G	ST1060	60%	С	Pre-Engaged	03	Right	25	Elbow	0	2	G
ST1060CP03R25-P0S	ST1060	60%	С	Pre-Engaged	03	Right	25	Elbow		orientation upo	
ST1060CP03R25S-1G	ST1060	60%	С	Pre-Engaged	03	Right	25	Straight	1	Straight	G
ST1060CP03R25S-2G	ST1060	60%	С	Pre-Engaged	03	Right	25	Straight	2	Straight	G
ST1060CP03R25S-3A	ST1060	60%	C	Pre-Engaged	03	Right	25	Straight	3	Straight	A
ST1060CP03R25S-3K	ST1060	60%	С	Pre-Engaged	03	Right	25	Straight	3	Straight	K
ST1060CP03R25S-3M	ST1060	60%	С	Pre-Engaged	03	Right	25	Straight	3	Straight	M
ST1060CP03R25S-P0S	ST1060	60%	С	Pre-Engaged	03	Right	25	Straight		orientation upo	
ST1060DP09L52-02G	ST1060	60%	D	Pre-Engaged	09	Left	52	Elbow	0	2	G
ST1060DP09L52S-2A	ST1060	60%	D	Pre-Engaged	09	Left	52	Straight	2	Straight	A
ST1060DP09L52S-2G	ST1060	60%	D	Pre-Engaged	09	Left	52	Straight	2	Straight	G
ST1060DP09R51-02G	ST1060	60%	D	Pre-Engaged	09	Right	51	Elbow	0	2	G
ST1060DP09R51-P0S	ST1060	60%	D	Pre-Engaged	09	Right	51	Elbow		orientation upo	
ST1060DP09R51S-2G	ST1060	60%	D	Pre-Engaged	09	Right	51	Straight	2	Straight	G
ST1099BI03L32S-2G	ST1099	99%	В	Inertia	03	Left	32	Straight	2	Straight	G
ST1099BI03R31-02G	ST1099	99%	В	Inertia	03	Right	31	Elbow	0	2	G
ST1099BI03R31S-2G	ST1099	99%	В	Inertia	03	Right	31	Straight	2	Straight	G
ST1099BP03L32-02G	ST1099	99%	В	Pre-Engaged	03	Left	32	Elbow	0	2	G
ST1099BP03L32S-2G	ST1099	99%	В	Pre-Engaged	03	Left	32	Straight	2	Straight	G
ST1099BP03R31-02G	ST1099	99%	В	Pre-Engaged	03	Right	31	Elbow	0	2	G
ST1099BP03R31S-2G	ST1099	99% 99%	В	Pre-Engaged	03	Right	31 26	Straight	2	Straight	G
ST1099CP03L26-02F ST1099CP03L26-02G	ST1099 ST1099	99%	C	Pre-Engaged	03	Left Left	26	Elbow	0	2	F G
	ST1099	99%	C	Pre-Engaged	03					2	l I
ST1099CP03L26-02L ST1099CP03L26S-2G	ST1099 ST1099	99%	C	Pre-Engaged Pre-Engaged	03	Left Left	26 26	Elbow Straight	2	Straight	G
ST1099CP03L263-2G	ST1099	99%	C	Pre-Engaged	03	Left	52	Elbow	0	Straight 2	G
ST1099CP03L52S-2G	ST1099	99%	C	Pre-Engaged	03	Left	52	Straight	2	Straight	G
ST1099CP03R25-02A	ST1099	99%	C	Pre-Engaged	03	Right	25	Elbow	0	2	A
ST1099CP03R25-02G	ST1099	99%	C	Pre-Engaged	03	Right	25	Elbow	0	2	G
ST1099CP03R25-02G	ST1099	99%	C	Pre-Engaged	03	Right	25	Elbow	0	3	A
ST1099CP03R25-22A	ST1099	99%	C	Pre-Engaged	03	Right	25	Elbow	2	2	A
ST1099CP03R25S-0I	ST1099	99%	C	Pre-Engaged	03	Right	25	Straight	0	Straight	ı ı
ST1099CP03R25S-2A	ST1099	99%	C	Pre-Engaged	03	Right	25	Straight	2	Straight	A
ST1099CP03R25S-2G	ST1099	99%	C	Pre-Engaged	03	Right	25	Straight	2	Straight	G
ST1099CP03R25S-3A	ST1099	99%	C	Pre-Engaged	03	Right	25	Straight	3	Straight	A
ST1099CP03R31-02G	ST1099	99%	C	Pre-Engaged	03	Right	31	Elbow	0	2	G
ST1099CP03R31S-2G	ST1099	99%	C	Pre-Engaged	03	Right	31	Straight	2	Straight	G
ST1099CP03R51-02D	ST1099	99%	C	Pre-Engaged	03	Right	51	Elbow	0	2	D
ST1099CP03R51-02G	ST1099	99%	C	Pre-Engaged	03	Right	51	Elbow	0	2	G
ST1099CP03R51S-2G	ST1099	99%	C	Pre-Engaged	03	Right	51	Straight	2	Straight	G
ST1099DP09L52-02G	ST1099	99%	D	Pre-Engaged	09	Left	52	Elbow	0	2	G
ST1099DP09L52S-2G	ST1099	99%	D	Pre-Engaged	09	Left	52	Straight	2	Straight	G
ST1099DP09R51-02G	ST1099	99%	D	Pre-Engaged	09	Right	51	Elbow	0	2	G
ST1099DP09R51S-2G	ST1099	99%	D	Pre-Engaged	09	Right	51	Straight	2	Straight	G
555551 5511515 20	311033	3370		. ic Engaged		rugiic	J.	Julyill		Judgin	<u> </u>

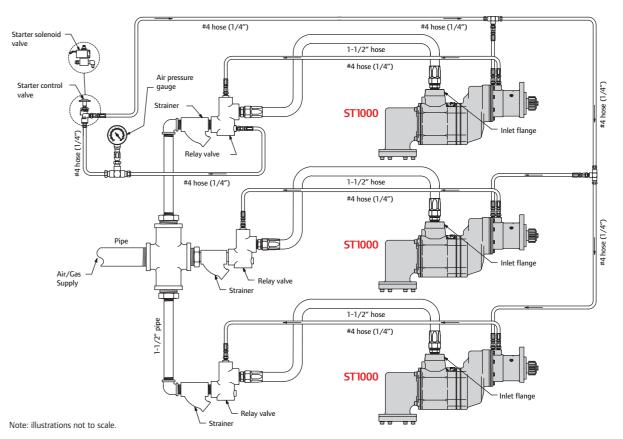
Note: Additional configurations available upon request.

## **Typical installations**

#### **Single Unit Installation**



#### **Multiple Unit Installation**







## **Kits and accessories**

Ingersoll Rand genuine replacement parts, kits, and accessories to support our ST1000 Series air starters.

	Part Number	Kit
000	ST700P-TK7	Tune-up kit, pre-engaged
••••	ST700I-TK6	Tune-up kit, inertia
	ST700D-TK8	Tune-up kit, D ratio
\$.@ \$.\$0	ST1000-SK1	Seal kit
	ST1000-GK1	Planetary gear kit
	ST1000R-K53-37	Rotor replacement kit (RH)
	ST1000L-K53-37	Rotor replacement kit (LH)
0000	ST1000-K24	Rotor bearing kit
0 11 10	ST1000R-K212	Motor adapter kit (RH)
0000	ST1000L-K212	Motor adapter kit (LH)
	ST1000K-562	Straight exhaust kit
	ST1000K-350	Elbow exhaust kit
01/1,	ST700-K166	Inlet flange kit
01/2	ST700-K167	Inlet flange hardware kit

	Part Number	Kit	
	ST1060R-37D	Motor Module (elbow exhaust)	60% Arc Motor
1100	ST1060L-37D	Motor Module (elbow exhaust)	60% Arc Motor
	ST1099R-37D	Motor Module (elbow exhaust)	99% Arc Motor
	ST1099L-37D	Motor Module (elbow exhaust)	99% Arc Motor
	ST1060R-37S	Motor Module (straight exhaust)	60% Arc Motor
	ST1060L-37S	Motor Module (straight exhaust)	60% Arc Motor
•	ST1099R-37S	Motor Module (straight exhaust)	99% Arc Motor
9	ST1099L-37S	Motor Module (straight exhaust)	99% Arc Motor
	ST1060R-37	Motor Assembly	60% Arc Motor
	ST1060L-37	Motor Assembly	60% Arc Motor
0	ST1099R-37	Motor Assembly	99% Arc Motor
3	ST1099L-37	Motor Assembly	99% Arc Motor
04	ST700-K351	Exhaust Flange Kit	
	SRV150	1-1/2" Relay Valve For Air	
	SRV150SS	1-1/2" Gas Rated Stainless Steel Relay Val	ve
<b>O</b>	150BMP-1051B	1/4" Solenoid Valve, 12 V	
	150BMP-2451B	1/4" Solenoid Valve, 24 V	
960	SMB-618	Push Button Valve	
Carried Marie Control	SMB-G618	Push Button Valve for Natual Gas Application	ions
	38600714 (RR152-F30)	High Pressure Regulator Relay Valve	1.5" 90 Degree
	38754917 (RR152-F30-14)	High Pressure Regulator Relay Valve	1.5" In-line
( )	16675845 (RR250-F30)	High Pressure Regulator Relay Valve	2.5" In-line
	Note: Max inlet pressure 450 psi		

#### **Stainless Steel Y strainer offers:**

- Corrosion resistance to withstand harsh environments
- · Lighter weight versus cast iron
- A rugged and compact design for simple integration
- 450 psi max working pressure
- Includes a 40 mesh stainless steel element that is durable and prevents the entry of large foreign particles



Part Number	Kit
ST1000-267-24	1-1/2" Stainless Steel Y Strainer
ST1000-266-24	1-1/2" Element (40 mesh)
ST1000-267-32	2" Stainless Steel Y Strainer
ST1000-266-32	2" Element (40 mesh)



